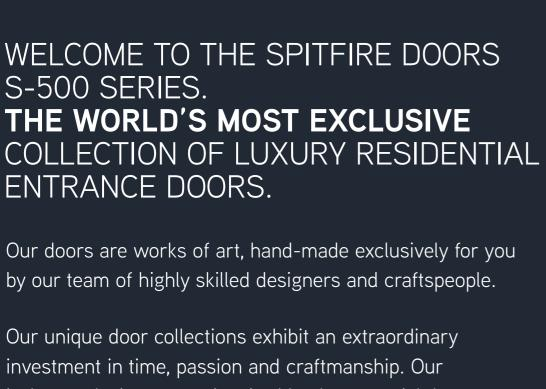


THE ART OF PERFECTION



in-house designers are inspired by the potential they see in combining exclusive materials with simplistic engineering precision. Their intuitive creativity is manifested not only by their superb attention to detail but also by producing technically outstanding doors, that we guarantee will excel in all weather conditions, day after day, for decades.

In constructing World Class entrance doors, our designers push the boundaries of what is possible and through their unbridled innovation we continue to challenge established protocols, whilst respecting the craft of our gifted assembly technicians.



THE ART OF PERFECTION













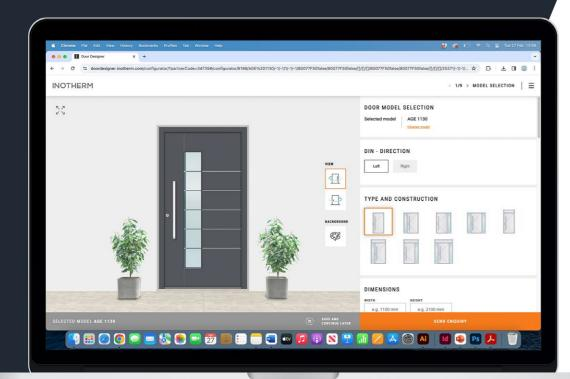


CREATE YOUR UNIQUE DOOR

Our easy to use door configurator allows you to create your perfect S-500 aluminium front door.

Easily choose from hundreds of colours and finishes, from subtle glass designs to a choice of handles with built-in LED's, plus highly secure locking systems. If you fancy adding a touch of glamour, why not decorate your door with Swarovski® crystals or place them within the glass units? And for the ultimate door, which will make accessing your door easier and your friends jealous, specify electronic locking/unlocking with our state-of-the art biometric fingerprint reader.

Our biometric readers are extremely easy to programme via our mobile phone App.



Website door configurator

BIOMETRIC ENTRY SYSTEMS



Our biometric fingerprint opening systems are secure, flexible and totally reliable and are programmed via your mobile phone using a new InoSmart App. No more fumbling for keys or letting the kids in after their late night antics. Most of the doors we sell have fingerprint readers discreetly embedded in the external pull bar handle.

Most popular



BT620

Fingerprint Reader

- Discreetly embedded within the external pullbar
- Can be opened by finger or mobile phone
- Handle has LED backlight




BT610

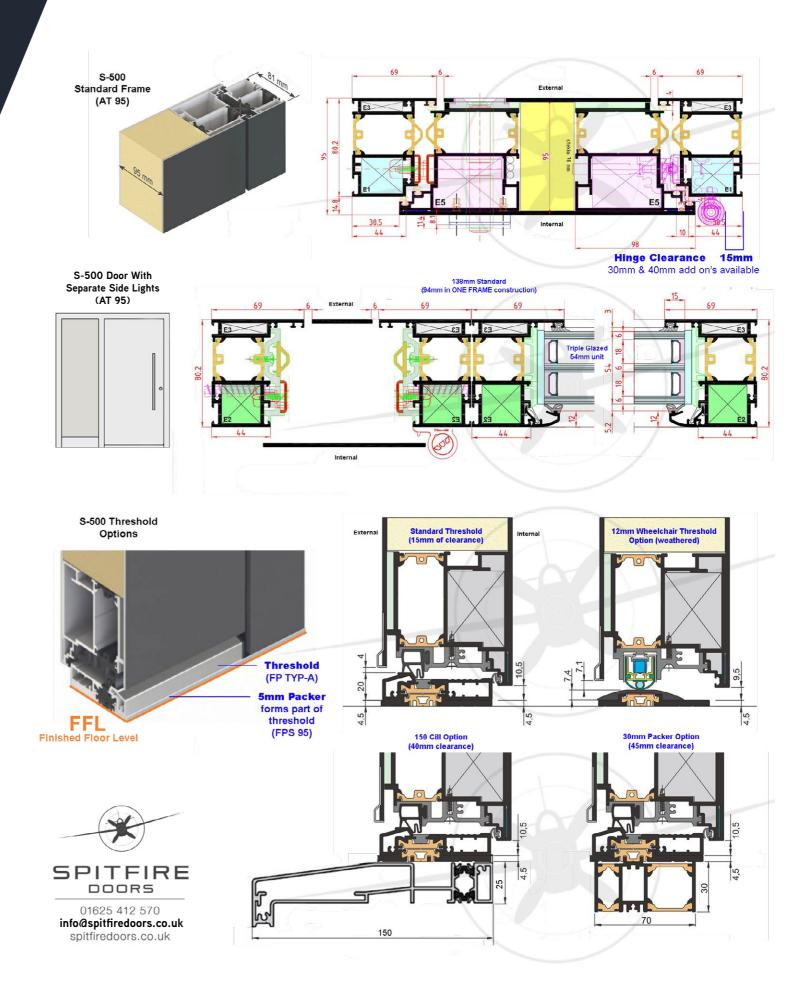
Fingerprint Reader and Codepad

- Embedded within the external pullbar
- Can be opened by finger, codepad or mobile phone
- Handle has LED backlight

SPECIFICATION

Patented Design, Guaranteed Security, Excellent Weather Resistance and Amazing Thermal Values.






Profile sections can vary based on the door design, please check with our technical team







'BUZZ' - ISLE OF WIGHT





If you are considering a Pivot Door, please ask to see our Pivot Door brochure.

Pivot Door featured with stunning black laminated glass bonded to the external face, aluminium internal skin, LED backlit full length recessed handle externally, LED spotlights in back of sash.







27 | www.spitfiredoors.co.u

